

- 1. Lot 1 (South Building) shown for illustrative purposes only and is not part of this Second-Stage PUD. Refer to ZC Case No. 14-12 for approved south building information.
- 2. Unit layout and count, garage layout, penthouse interior layout, and rooftop mechanical equipment locations are conceptual and subject to change.
- 3. Spaces denoted as "Retail" may include uses in the retail, service, and eating and drinking use categories.
- 4. Refer to Ground Level Plan for circulation and loading information.
- 5. Refer to Detailed Elevations for building material identifications, material selections to be identified in subsequent submission.
- 5. In the event that a structure is built to the subject property within any portion of the dashed areas shown in elevation, the facade within such areas, including windows and masonry, may be deleted and replaced for the portions of such facade comprising the wall meeting such adjacent structure.

LEGEND:

Retail Use Residential Use - Units Residential Use - Amenity Service, Parking, & Common Space Green Roof Potential PV Panel Location Screened Rooftop Mecanical Pool Roof Structure Court - Open Court - Closed Residential Pedestrial Entry Potential Retail Pedestrian Entry Parking & Loading Vehicular Entry

B1 LEVEL PLAN A22







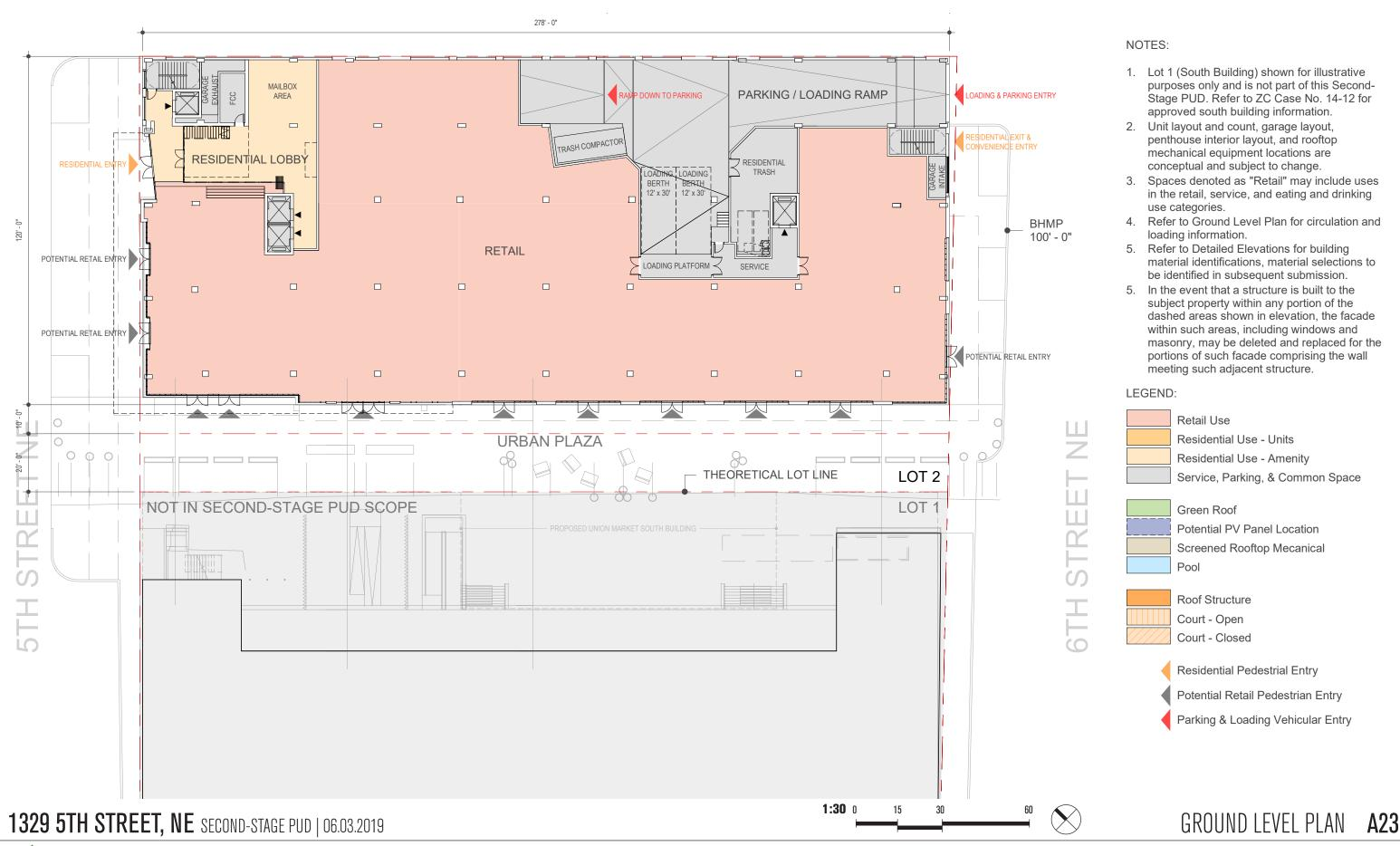


SOUTH BUILDING FIRST FLOOR
LAYOUT AND PORTIONS OF SECOND
FLOOR LAYOUT DEPICTED ARE THE
CURRENT LAYOUTS OF THE MARKET
AT UNION MARKET AND ARE
SUBJECT TO CHANGE OVER TIME,
INCLUDING THE CREATION OF
SEPARATE RETAIL USES WITH
INDIVIDUAL ENTRANCES.


NOTES:

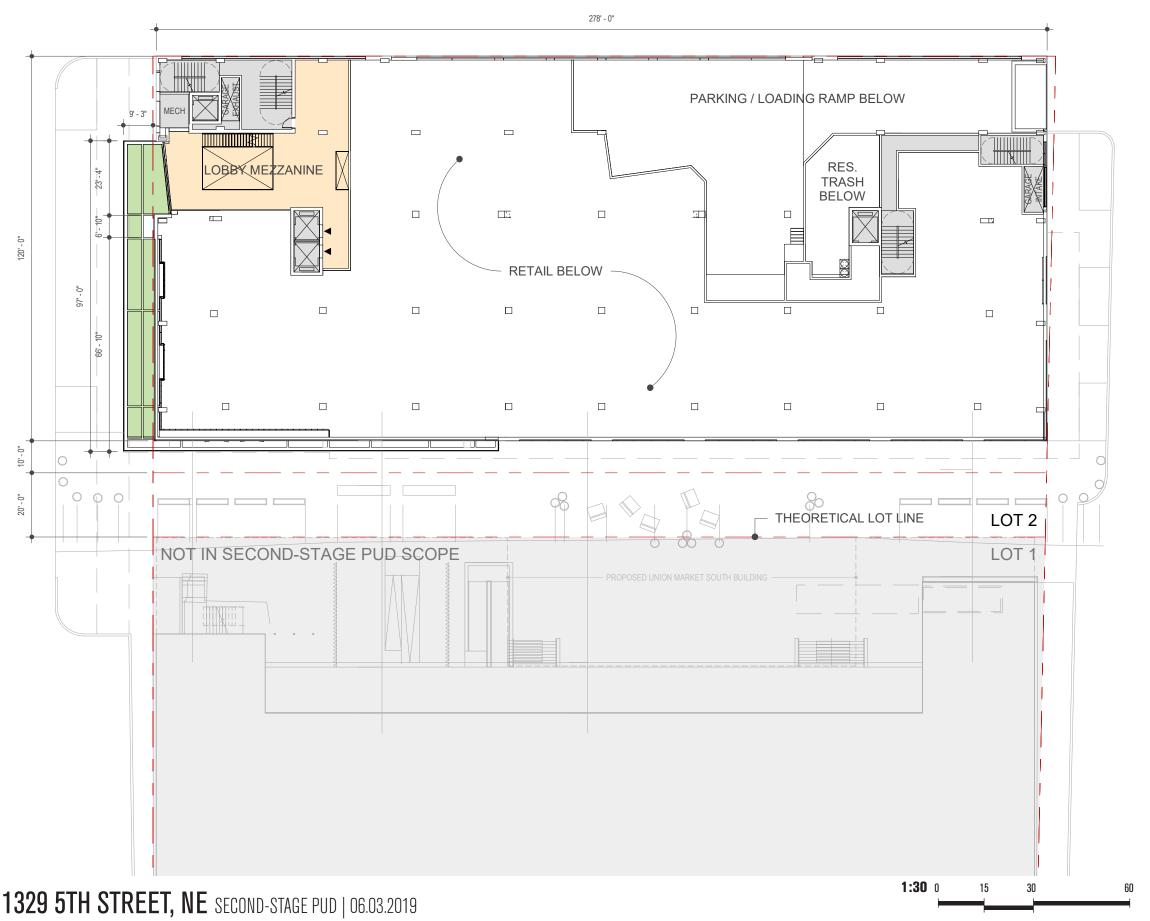
- 1. REFER TO ROOF PLAN FOR OVERALL BUILDING DIMENSIONS.
- 2. THE EXTERIOR
 ELEVATIONS, INCLUDING DOOR
 AND WINDOW SIZES, NUMBER,
 AND LOCATIONS, THE INTERIOR
 PARTITION LOCATIONS, THE
 NUMBER, SIZE, AND LOCATIONS
 OF THEATER BOXES, OUTDOOR
 SPACE, STAIRS, BALCONY,
 TERRACES, AND ELEVATORS ARE
 PRELIMINARY AND SHOWN FOR
 ILLUSTRATIVE PURPOSES ONLY.
 THE PARKING GARAGE LAYOUT
 IS SHOWN FOR ILLUSTRATIVE
 PURPOSES ONLY.
- 3. ALL SPOT ELEVATIONS ARE RELATIVE TO THE MEASURING POINT, ASSUMED FOR THESE DRAWINGS TO BE +0'-0".
- 4. ALL BALCONY LOCATIONS SHOWN ARE ILLUSTRATIVE; SIZE/ LOCATION ARE SUBJECT TO CHANGE.

- - LINE OF THEATER ABOVELINE OF OFFICE ABOVE
 - ✓ DIRECTION OF
 TRAFFIC FLOW
 - VEHICULAR
 ENTRANCE/ EXIT
 - PEDESTRIAN OFFICE OR
 RESIDENTIAL
 ENTRANCE/EXIT
 - PEDESTRIAN RETAIL ENTRANCE/ EXIT
 - PEDESTRIAN THEATER ENTRANCE/ EXIT
 - PEDESTRIAN RES ENTRANCE/EXIT









- 1. Lot 1 (South Building) shown for illustrative purposes only and is not part of this Second-Stage PUD. Refer to ZC Case No. 14-12 for approved south building information.
- 2. Unit layout and count, garage layout, penthouse interior layout, and rooftop mechanical equipment locations are conceptual and subject to change.
- 3. Spaces denoted as "Retail" may include uses in the retail, service, and eating and drinking use categories.
- 4. Refer to Ground Level Plan for circulation and loading information.
- 5. Refer to Detailed Elevations for building material identifications, material selections to be identified in subsequent submission.
- 5. In the event that a structure is built to the subject property within any portion of the dashed areas shown in elevation, the facade within such areas, including windows and masonry, may be deleted and replaced for the portions of such facade comprising the wall meeting such adjacent structure.

LEGEND:

Retail Use Residential Use - Units Residential Use - Amenity Service, Parking, & Common Space Green Roof Potential PV Panel Location Screened Rooftop Mecanical Pool Roof Structure Court - Open Court - Closed

Residential Pedestrial Entry

Potential Retail Pedestrian Entry

Parking & Loading Vehicular Entry

MEZZANINE LEVEL PLAN A24



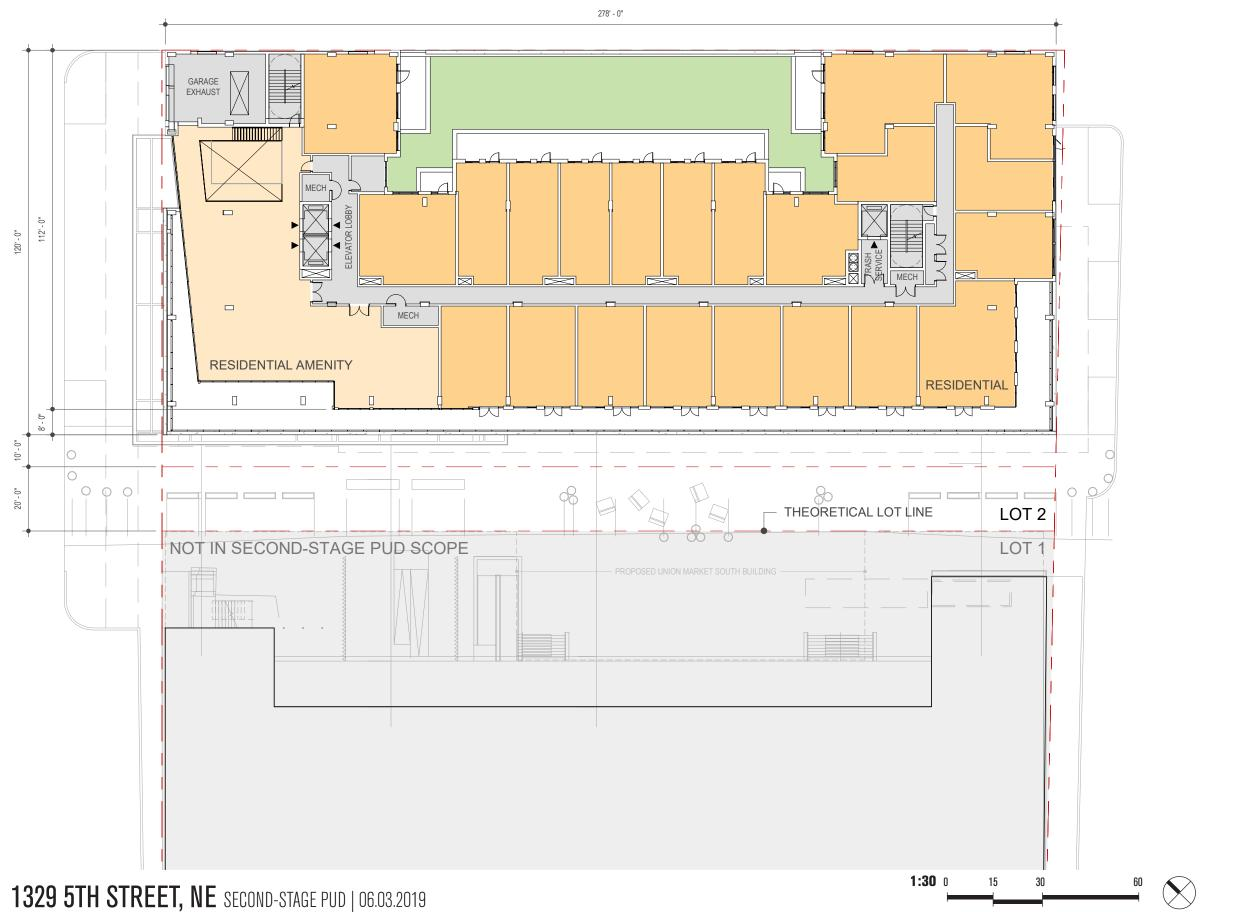


SOUTH BUILDING FIRST FLOOR
LAYOUT AND PORTIONS OF SECOND
FLOOR LAYOUT DEPICTED ARE THE
CURRENT LAYOUTS OF THE MARKET
AT UNION MARKET AND ARE
SUBJECT TO CHANGE OVER TIME,
INCLUDING THE CREATION OF
SEPARATE RETAIL USES WITH
INDIVIDUAL ENTRANCES.

NOTES:

- 1. REFER TO ROOF PLAN FOR OVERALL BUILDING DIMENSIONS.
- 2. THE EXTERIOR
 ELEVATIONS, INCLUDING DOOR
 AND WINDOW SIZES, NUMBER,
 AND LOCATIONS, THE INTERIOR
 PARTITION LOCATIONS, THE
 NUMBER, SIZE, AND LOCATIONS
 OF THEATER BOXES, OUTDOOR
 SPACE, STAIRS, BALCONY,
 TERRACES, AND ELEVATORS ARE
 PRELIMINARY AND SHOWN FOR
 ILLUSTRATIVE PURPOSES ONLY.
 THE PARKING GARAGE LAYOUT
 IS SHOWN FOR ILLUSTRATIVE
 PURPOSES ONLY.
- 3. ALL SPOT ELEVATIONS ARE RELATIVE TO THE MEASURING POINT, ASSUMED FOR THESE DRAWINGS TO BE +0'-0".
- 4. ALL BALCONY LOCATIONS SHOWN ARE ILLUSTRATIVE; SIZE/ LOCATION ARE SUBJECT TO CHANGE.





- Lot 1 (South Building) shown for illustrative purposes only and is not part of this Second-Stage PUD. Refer to ZC Case No. 14-12 for approved south building information.
- 2. Unit layout and count, garage layout, penthouse interior layout, and rooftop mechanical equipment locations are conceptual and subject to change.
- 3. Spaces denoted as "Retail" may include uses in the retail, service, and eating and drinking use categories.
- 4. Refer to Ground Level Plan for circulation and loading information.
- 5. Refer to Detailed Elevations for building material identifications, material selections to be identified in subsequent submission.
- 5. In the event that a structure is built to the subject property within any portion of the dashed areas shown in elevation, the facade within such areas, including windows and masonry, may be deleted and replaced for the portions of such facade comprising the wall meeting such adjacent structure.

LEGEND:

Residential Use - Units
Residential Use - Amenity
Service, Parking, & Common Space
Green Roof
Potential PV Panel Location
Screened Rooftop Mecanical
Pool
Roof Structure
Court - Open
Court - Closed
Residential Pedestrial Entry
Parking & Loading Vehicular Entry

SECOND LEVEL PLAN A25





SOUTH BUILDING FIRST FLOOR
LAYOUT AND PORTIONS OF SECOND
FLOOR LAYOUT DEPICTED ARE THE
CURRENT LAYOUTS OF THE MARKET
AT UNION MARKET AND ARE
SUBJECT TO CHANGE OVER TIME,
INCLUDING THE CREATION OF
SEPARATE RETAIL USES WITH
INDIVIDUAL ENTRANCES.

NOTES:

- 1. REFER TO ROOF PLAN FOR OVERALL BUILDING DIMENSIONS.
- 2. THE EXTERIOR
 ELEVATIONS, INCLUDING DOOR
 AND WINDOW SIZES, NUMBER,
 AND LOCATIONS, THE INTERIOR
 PARTITION LOCATIONS, THE
 NUMBER, SIZE, AND LOCATIONS
 OF THEATER BOXES, OUTDOOR
 SPACE, STAIRS, BALCONY,
 TERRACES, AND ELEVATORS ARE
 PRELIMINARY AND SHOWN FOR
 ILLUSTRATIVE PURPOSES ONLY.
 THE PARKING GARAGE LAYOUT
 IS SHOWN FOR ILLUSTRATIVE
 PURPOSES ONLY.
- 3. ALL SPOT ELEVATIONS ARE RELATIVE TO THE MEASURING POINT, ASSUMED FOR THESE DRAWINGS TO BE +0'-0".
- 4. ALL BALCONY LOCATIONS SHOWN ARE ILLUSTRATIVE; SIZE/ LOCATION ARE SUBJECT TO CHANGE.



- Lot 1 (South Building) shown for illustrative purposes only and is not part of this Second-Stage PUD. Refer to ZC Case No. 14-12 for approved south building information.
- 2. Unit layout and count, garage layout, penthouse interior layout, and rooftop mechanical equipment locations are conceptual and subject to change.
- 3. Spaces denoted as "Retail" may include uses in the retail, service, and eating and drinking use categories.
- 4. Refer to Ground Level Plan for circulation and loading information.
- 5. Refer to Detailed Elevations for building material identifications, material selections to be identified in subsequent submission.
- 5. In the event that a structure is built to the subject property within any portion of the dashed areas shown in elevation, the facade within such areas, including windows and masonry, may be deleted and replaced for the portions of such facade comprising the wall meeting such adjacent structure.

LEGEND:

Residential Use - Units
Residential Use - Amenity
Service, Parking, & Common Space

Green Roof
Potential PV Panel Location
Screened Rooftop Mecanical
Pool

Roof Structure
Court - Open
Court - Closed

Residential Pedestrial Entry
Potential Retail Pedestrian Entry
Parking & Loading Vehicular Entry

TYPICAL LEVEL PLAN A26





SOUTH BUILDING FIRST FLOOR
LAYOUT AND PORTIONS OF SECOND
FLOOR LAYOUT DEPICTED ARE THE
CURRENT LAYOUTS OF THE MARKET
AT UNION MARKET AND ARE
SUBJECT TO CHANGE OVER TIME,
INCLUDING THE CREATION OF
SEPARATE RETAIL USES WITH
INDIVIDUAL ENTRANCES.

NOTES:

- 1. REFER TO ROOF PLAN FOR OVERALL BUILDING DIMENSIONS.
- 2. THE EXTERIOR
 ELEVATIONS, INCLUDING DOOR
 AND WINDOW SIZES, NUMBER,
 AND LOCATIONS, THE INTERIOR
 PARTITION LOCATIONS, THE
 NUMBER, SIZE, AND LOCATIONS
 OF THEATER BOXES, OUTDOOR
 SPACE, STAIRS, BALCONY,
 TERRACES, AND ELEVATORS ARE
 PRELIMINARY AND SHOWN FOR
 ILLUSTRATIVE PURPOSES ONLY.
 THE PARKING GARAGE LAYOUT
 IS SHOWN FOR ILLUSTRATIVE
 PURPOSES ONLY.
- 3. ALL SPOT ELEVATIONS ARE RELATIVE TO THE MEASURING POINT, ASSUMED FOR THESE DRAWINGS TO BE +0'-0".
- 4. ALL BALCONY LOCATIONS SHOWN ARE ILLUSTRATIVE; SIZE/ LOCATION ARE SUBJECT TO CHANGE.



- Lot 1 (South Building) shown for illustrative purposes only and is not part of this Second-Stage PUD. Refer to ZC Case No. 14-12 for approved south building information.
- 2. Unit layout and count, garage layout, penthouse interior layout, and rooftop mechanical equipment locations are conceptual and subject to change.
- 3. Spaces denoted as "Retail" may include uses in the retail, service, and eating and drinking use categories.
- 4. Refer to Ground Level Plan for circulation and loading information.
- 5. Refer to Detailed Elevations for building material identifications, material selections to be identified in subsequent submission.
- 5. In the event that a structure is built to the subject property within any portion of the dashed areas shown in elevation, the facade within such areas, including windows and masonry, may be deleted and replaced for the portions of such facade comprising the wall meeting such adjacent structure.

LEGEND:

Residential Use - Units
Residential Use - Amenity
Service, Parking, & Common Space

Green Roof
Potential PV Panel Location
Screened Rooftop Mecanical
Pool


Roof Structure
Court - Open
Court - Closed

Residential Pedestrial Entry
Potential Retail Pedestrian Entry
Parking & Loading Vehicular Entry

ELEVENTH LEVEL PLAN A27







- Lot 1 (South Building) shown for illustrative purposes only and is not part of this Second-Stage PUD. Refer to ZC Case No. 14-12 for approved south building information.
- 2. Unit layout and count, garage layout, penthouse interior layout, and rooftop mechanical equipment locations are conceptual and subject to change.
- 3. Spaces denoted as "Retail" may include uses in the retail, service, and eating and drinking use categories.
- 4. Refer to Ground Level Plan for circulation and loading information.
- 5. Refer to Detailed Elevations for building material identifications, material selections to be identified in subsequent submission.
- 5. In the event that a structure is built to the subject property within any portion of the dashed areas shown in elevation, the facade within such areas, including windows and masonry, may be deleted and replaced for the portions of such facade comprising the wall meeting such adjacent structure.

LEGEND:

Residential Use - Units
Residential Use - Amenity
Service, Parking, & Common Space
Green Roof
Potential PV Panel Location
Screened Rooftop Mecanical
Pool

Roof Structure
Court - Open
Court - Closed


Residential Pedestrial Entry
Potential Retail Pedestrian Entry
Parking & Loading Vehicular Entry


1329 5TH STREET, NE SECOND-STAGE PUD | 06.03.2019



1:30 0

GABLES.
RESIDENTIAL





- Lot 1 (South Building) shown for illustrative purposes only and is not part of this Second-Stage PUD. Refer to ZC Case No. 14-12 for approved south building information.
- 2. Unit layout and count, garage layout, penthouse interior layout, and rooftop mechanical equipment locations are conceptual and subject to change.
- 3. Spaces denoted as "Retail" may include uses in the retail, service, and eating and drinking use categories.
- 4. Refer to Ground Level Plan for circulation and loading information.
- 5. Refer to Detailed Elevations for building material identifications, material selections to be identified in subsequent submission.
- 5. In the event that a structure is built to the subject property within any portion of the dashed areas shown in elevation, the facade within such areas, including windows and masonry, may be deleted and replaced for the portions of such facade comprising the wall meeting such adjacent structure.

LEGEND:

Residential Use - Units
Residential Use - Amenity
Service, Parking, & Common Space

Green Roof
Potential PV Panel Location
Screened Rooftop Mecanical
Pool

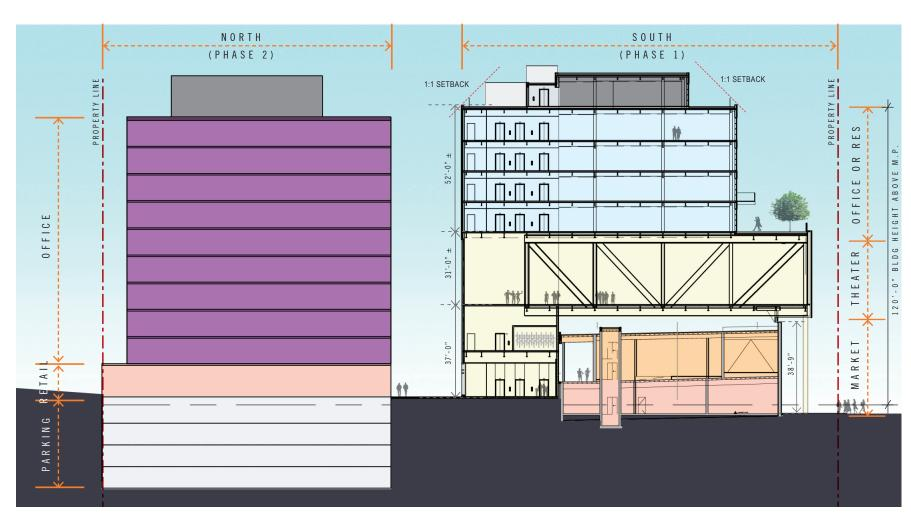
Roof Structure
Court - Open
Court - Closed

Residential Pedestrial Entry
Potential Retail Pedestrian Entry
Parking & Loading Vehicular Entry

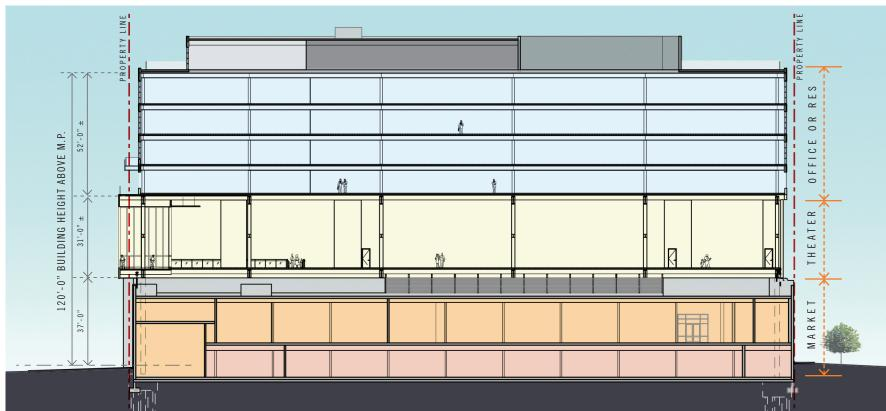
PENTHOUSE ROOF PLAN A29







BUILDING SECTION A-A




BUILDING SECTION B-B

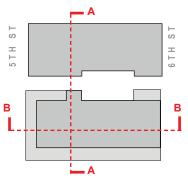
NOTES:

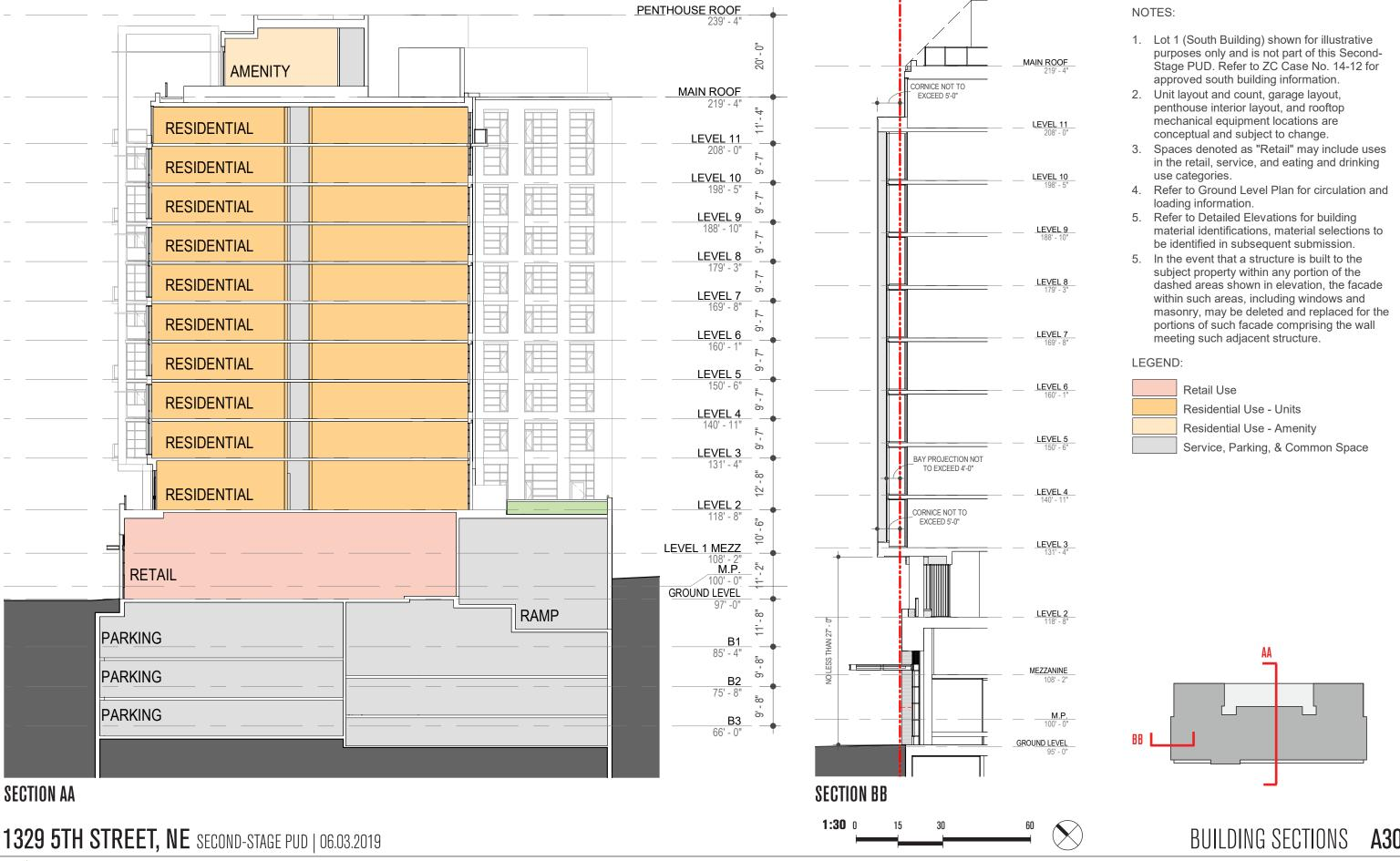
- 1. REFER TO ROOF PLAN FOR OVERALL BUILDING DIMENSIONS.
- 2. THE EXTERIOR
 ELEVATIONS, INCLUDING DOOR
 AND WINDOW SIZES, NUMBER,
 AND LOCATIONS, THE INTERIOR
 PARTITION LOCATIONS, THE
 NUMBER, SIZE, AND LOCATIONS
 OF THEATER BOXES, OUTDOOR
 SPACE, STAIRS, BALCONY,
 TERRACES, AND ELEVATORS ARE
 PRELIMINARY AND SHOWN FOR
 ILLUSTRATIVE PURPOSES ONLY.
 THE PARKING GARAGE LAYOUT
 IS SHOWN FOR ILLUSTRATIVE
 PURPOSES ONLY.
- 3. ALL SPOT ELEVATIONS ARE RELATIVE TO THE MEASURING POINT, ASSUMED FOR THESE DRAWINGS TO BE +0'-0".
- 4. ALL BALCONY LOCATIONS SHOWN ARE ILLUSTRATIVE; SIZE/ LOCATION ARE SUBJECT TO CHANGE.

LEGEND



$\mathsf{KEY}\ \mathsf{PLAN}$







C EDENS

RETAIL BASE

MATERIAL DESCRIPTION

THE PREDOMINANT MATERIAL OF THE EXSITING RETAIL BASE IS A WHITE MASONRY FACADE

EXISTING BRICK: CLEANED, RESTORED, REPAINTED

M 1



STOREFRONT: NORTH PARCEL








THEATER


MATERIAL DESCRIPTION

THEATER TO BE PREDOMINATELY LARGE FORMAT METAL PANEL WITH GLASS BALCONY AND GLASS TERRACE RAILING

LARGE FORMAT METAL PANEL: M 2

(SEE PAGE A17: BLEND OF TEXTURES)







ARCHITECTURAL TILE RAINSCREEN: M 4



OFFICE OR RES TO BE PREDOMINATELY TILE RAINSCREEN

SYSTEM AND GLASS WITH HORIZONTAL BALCONIES.

OFFICE OR RESIDENTIAL

MATERIAL DESCRIPTION

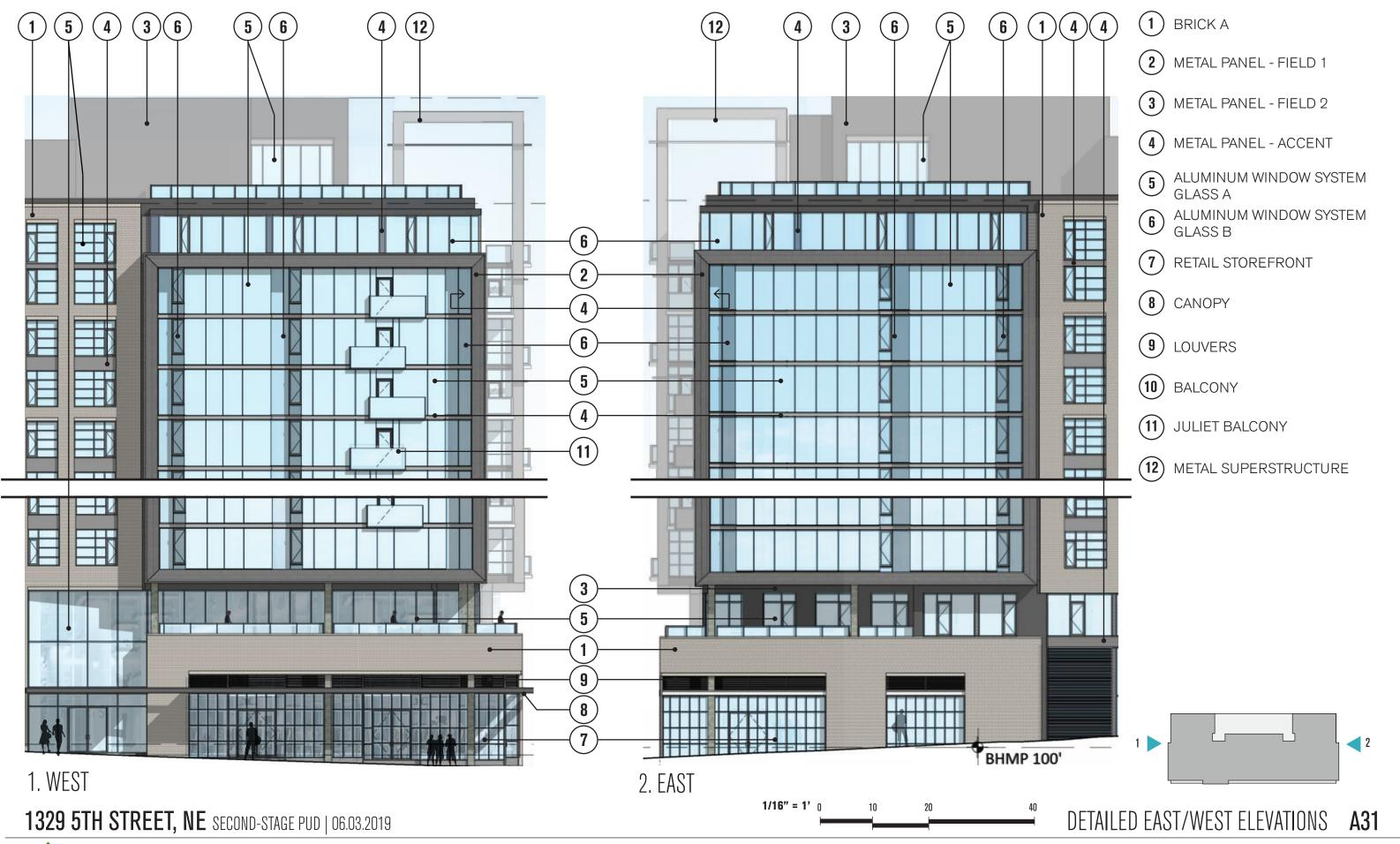



GLASS/ METAL RAILING: М3 (NORTH AND SOUTH PARCELS)

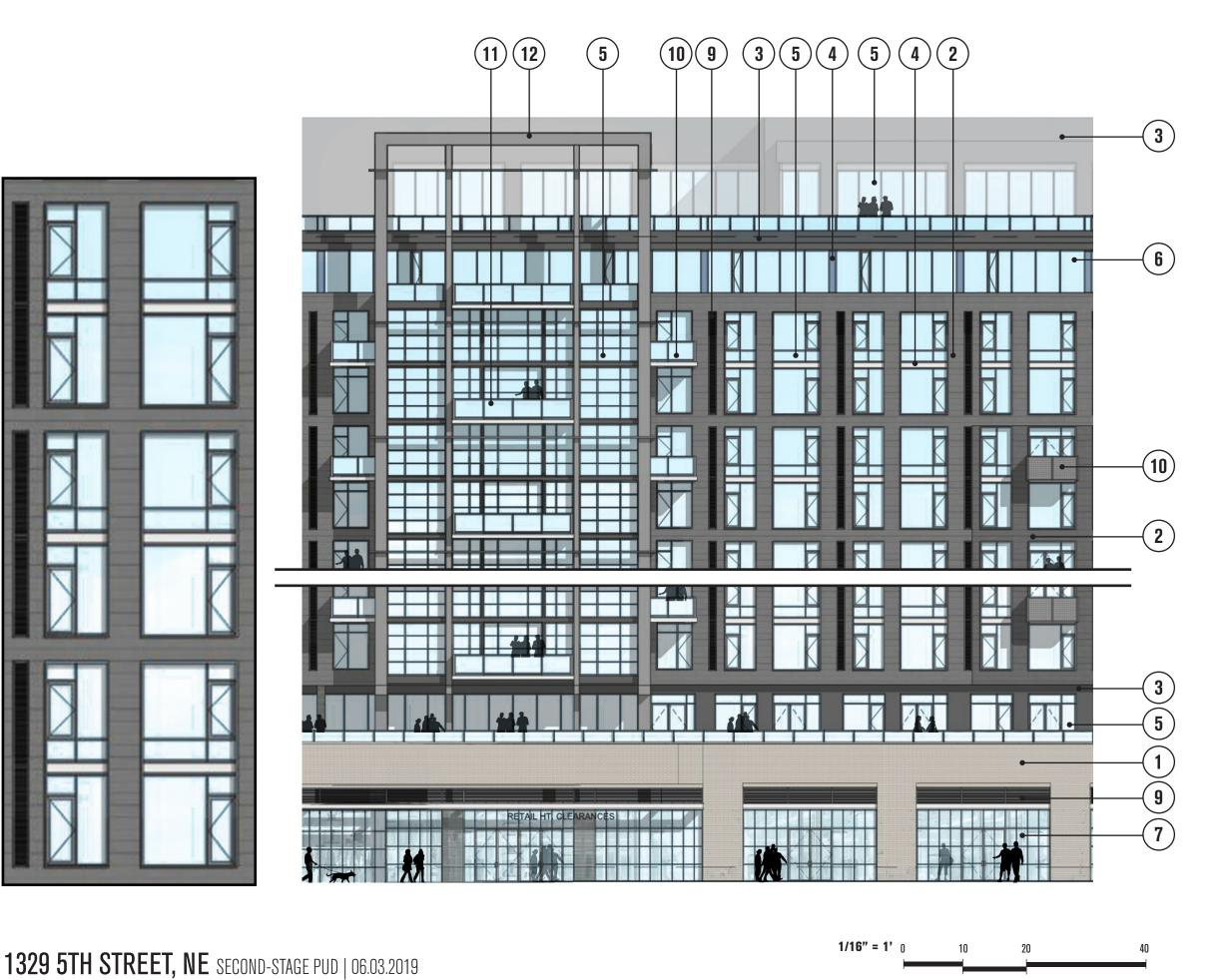


PENTHOUSE LOUVERS M 1 0









BRICK A

(2) METAL PANEL - FIELD 1

(3) METAL PANEL - FIELD 2

METAL PANEL - ACCENT

ALUMINUM WINDOW SYSTEM GLASS A

ALUMINUM WINDOW SYSTEM GLASS B

RETAIL STOREFRONT

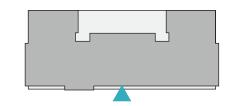
8 CANOPY

9 LOUVERS

10 BALCONY

(11) JULIET BALCONY

(12) METAL SUPERSTRUCTURE



DETAILED SOUTH ELEVATIONS



